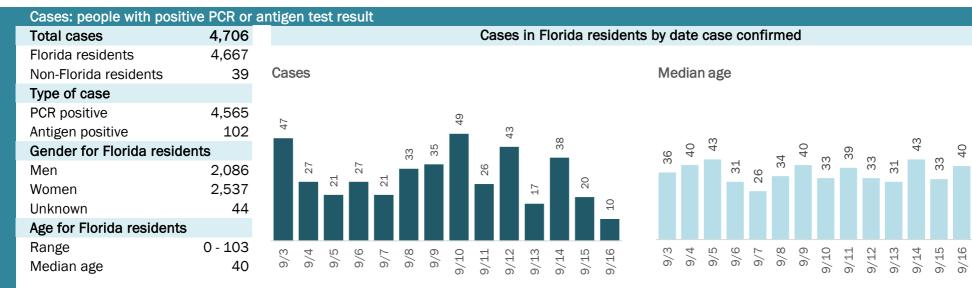
COVID-19: summary for Okaloosa County

Data through Sep 16, 2020 verified as of Sep 17, 2020 at 09:25 AM

Data in this report are provisional and subject to change.



Race, ethnicity	Cases		Hospitalizations		Deaths	
White	2,549	55%	187	67%	69	70%
Hispanic	332	7%	23	8%	2	2%
Non-Hispanic	2,080	45%	158	56%	56	57%
Unknown ethnicity	137	3%	6	2%	11	11%
Black	437	9%	45	16%	14	14%
Hispanic	10	0%	0	0%	0	0%
Non-Hispanic	402	9%	44	16%	13	13%
Unknown ethnicity	25	1%	1	0%	1	1%
Other	894	19%	37	13%	11	11%
Hispanic	237	5%	10	4%	5	5%
Non-Hispanic	582	12%	24	9%	5	5%
Unknown ethnicity	75	2%	3	1%	1	1%
Unknown race	787	17%	12	4%	5	5%
Hispanic	25	1%	2	1%	0	0%
Non-Hispanic	84	2%	1	0%	1	1%
Unknown ethnicity	678	15%	9	3%	4	4%
Total	4,667		281		99	

Outcomes for Florida residents					
Okaloosa					
Hospitalizations	281	(6% of all cases)			
Deaths	99	(2% of all cases)			
New deaths	2				
Statewide					
Hospitalizations	42,047	(6% of all cases)			
Deaths	13,086	(2% of all cases)			
New deaths	147				
New deaths are those identified since last report.					

Cases in facility staff/residents					
Okaloosa					
Long-term care	542	(12% of all cases)			
Correctional	87	(2% of all cases)			

Statewide		
Long-term care	44,570	(7% of all cases)
Correctional	22,009	(3% of all cases)

Age group	All cases	New cases (9/16)		Hospitalizations		Deaths		
0-4 years	54	1%	1	10%	0	0%	0	0%
5-14 years	160	3%	0	0%	2	1%	0	0%
15-24 years	792	17%	0	0%	8	3%	0	0%
25-34 years	917	20%	2	20%	19	7%	4	4%
35-44 years	729	16%	3	30%	28	10%	0	0%
45-54 years	625	13%	1	10%	29	10%	6	6%
55-64 years	589	13%	3	30%	49	17%	9	9%
65-74 years	389	8%	0	0%	52	19%	12	12%
75-84 years	237	5%	0	0%	62	22%	30	30%
85+ years	168	4%	0	0%	32	11%	38	38%
Unknown	7	0%	0	0%	0	0%	0	0%
Total	4,667		10		281		99	

Hospitalization counts include anyone who was hospitalized at some point during their illness. It does not reflect the number of people currently hospitalized. Other race includes any person with a race of American Indian/Alaskan native, Asian, native Hawaiian/Pacific Islander, or other.

COVID-19: summary for Okaloosa County

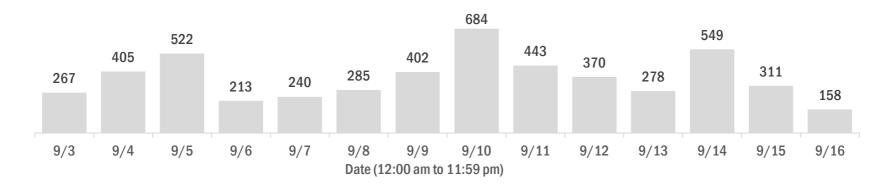
Data through Sep 16, 2020 verified as of Sep 17, 2020 at 09:25 AM

Data in this report are provisional and subject to change.

Laboratory testing for Florida residents over the past 2 weeks

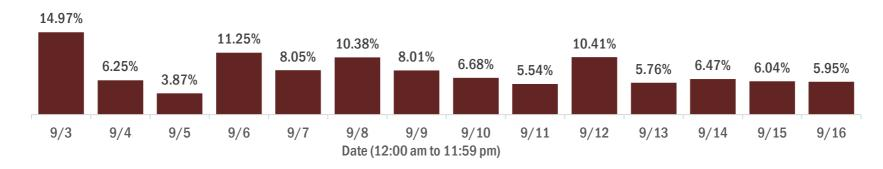
Number of Florida residents who tested negative per day

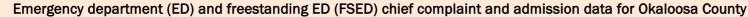
These counts include the number of people for whom the Department received negative PCR or antigen laboratory results by day. People who tested negative on multiple days will be included once for each day they are tested. Negative results for persons who have previously tested positive are excluded.

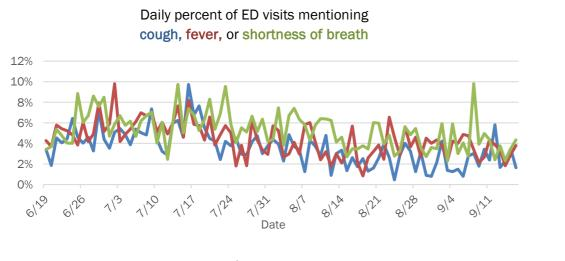


Percent positivity for new cases in Florida residents


These counts include the number of Florida residents for whom the department received PCR or antigen laboratory results by day. This percent is the number of people who test positive for the first time divided by all the people tested that day, excluding people who have previously tested positive.

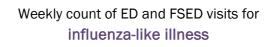




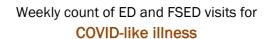


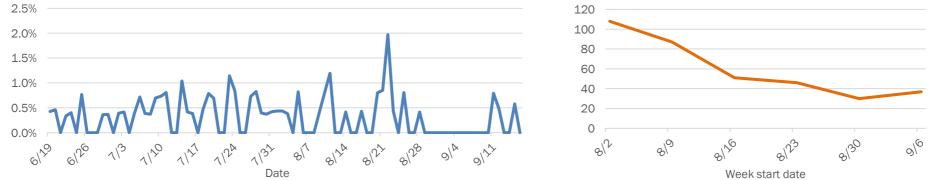












The Electronic Surveillance System for the Early Notification of Community-Based Epidemics (ESSENCE-FL) includes chief complaint data from 211 of 212 Florida EDs and 77 of 80 Florida FSEDs. Data are transmitted electronically to ESSENCE-FL daily or hourly.