# **COVID-19: summary for Okaloosa County**

Data through Sep 20, 2020 verified as of Sep 21, 2020 at 09:25 AM

Data in this report are provisional and subject to change.

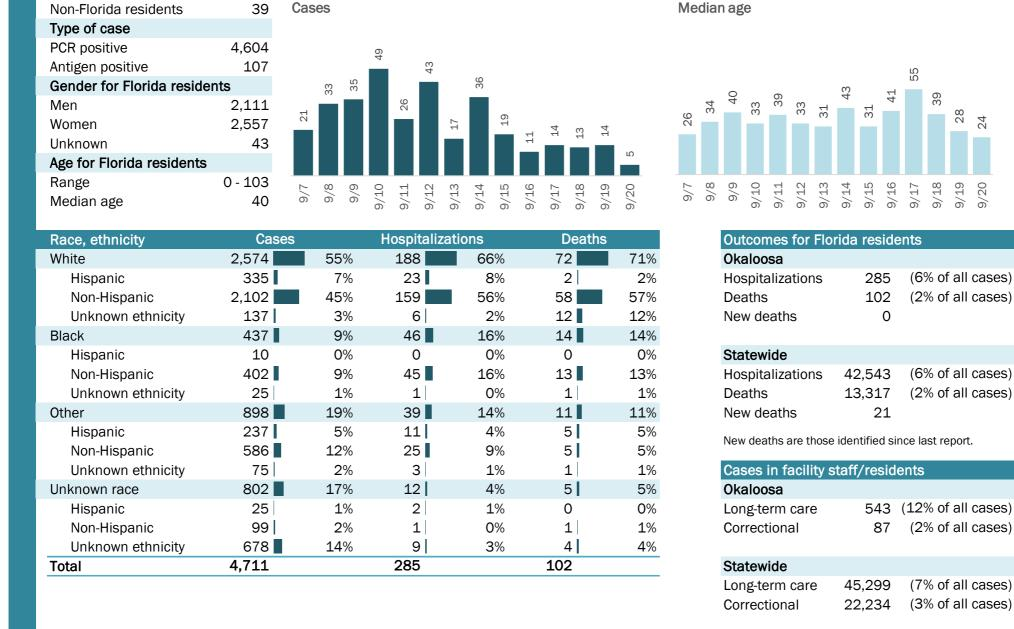
4,750

4,711

Cases: people with positive PCR or antigen test result

**Total cases** 

Florida residents



Cases in Florida residents by date case confirmed

Age group	All cases		New cases (9/20)		Hospitalizations		Deaths	
0-4 years	54	1%	0	0%	0	0%	0	0%
5-14 years	161	3%	0	0%	2	1%	0	0%
15-24 years	796	17%	3	60%	8	3%	0	0%
25-34 years	934	20%	0	0%	19	7%	4	4%
35-44 years	734	16%	0	0%	29	10%	0	0%
45-54 years	630	13%	0	0%	30	11%	6	6%
55-64 years	594	13%	1	20%	50	18%	10	10%
65-74 years	395	8%	1	20%	53	19%	12	12%
75-84 years	237	5%	0	0%	62	22%	32	31%
85+ years	168	4%	0	0%	32	11%	38	37%
Unknown	8	0%	0	0%	0	0%	0	0%
Total	4,711		5		285		102	

**Hospitalization** counts include anyone who was hospitalized at some point during their illness. It does not reflect the number of people currently hospitalized. **Other race** includes any person with a race of American Indian/Alaskan native, Asian, native Hawaiian/Pacific Islander, or other.

# **COVID-19: summary for Okaloosa County**

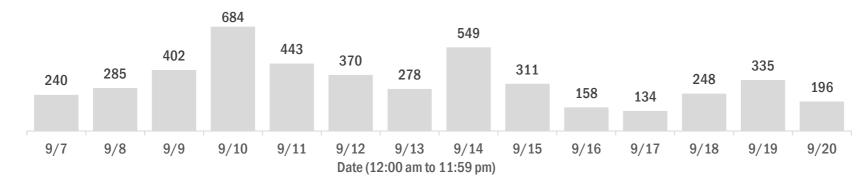
Data through Sep 20, 2020 verified as of Sep 21, 2020 at 09:25 AM

Data in this report are provisional and subject to change.

#### Laboratory testing for Florida residents over the past 2 weeks

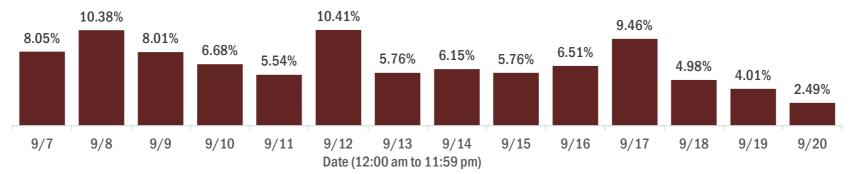
Number of Florida residents who tested negative per day

These counts include the number of people for whom the Department received negative PCR or antigen laboratory results by day. People who tested negative on multiple days will be included once for each day they are tested. Negative results for persons who have previously tested positive are excluded.

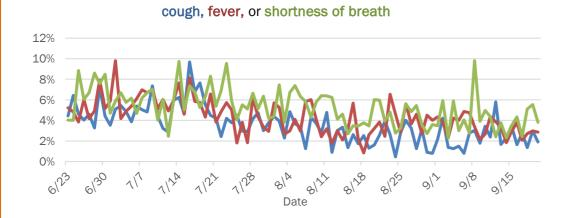


### Percent positivity for new cases in Florida residents

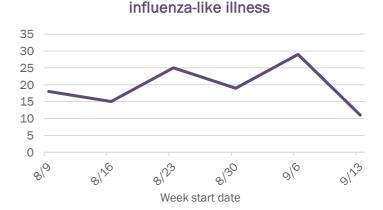
These counts include the number of Florida residents for whom the department received PCR or antigen laboratory results by day. This percent is the number of people who test positive for the first time divided by all the people tested that day, excluding people who have previously tested positive.



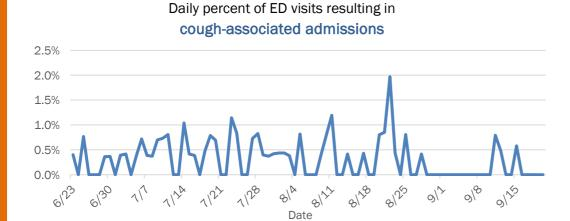
### Emergency department (ED) and freestanding ED (FSED) chief complaint and admission data for Okaloosa County

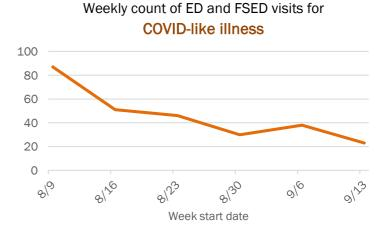


Daily percent of ED visits mentioning



Weekly count of ED and FSED visits for





The Electronic Surveillance System for the Early Notification of Community-Based Epidemics (ESSENCE-FL) includes chief complaint data from 211 of 212 Florida EDs and 77 of 80 Florida FSEDs. Data are transmitted electronically to ESSENCE-FL daily or hourly.