## **COVID-19: summary for Okaloosa County**

Data through Feb 18, 2021 verified as of Feb 19, 2021 at 09:25 AM

169

576

3.006

18,024

1%

3%

17%

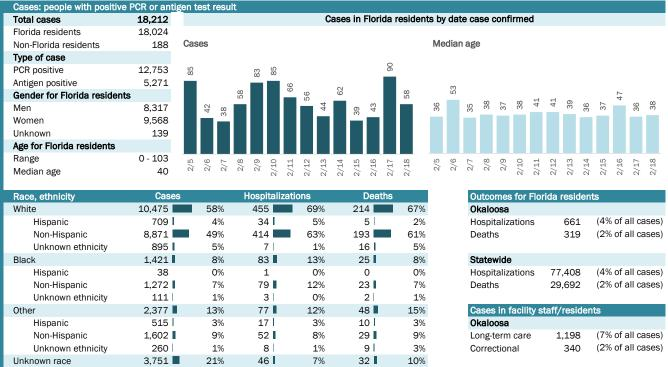
Data in this report are provisional and subject to change.

Hispanic

Total

Non-Hispanic

Unknown ethnicity



0%

1%

6%

0

25

319

7 |

0%

2%

8%

| Statewide      |        |                   |
|----------------|--------|-------------------|
| Long-term care | 80,264 | (4% of all cases) |
| Correctional   | 30,637 | (2% of all cases) |

| Age group   | All cases |     | New cases (2/18) |     | Hospitalizations |     | Deaths |     |
|-------------|-----------|-----|------------------|-----|------------------|-----|--------|-----|
| 0-4 years   | 217       | 1%  | 1                | 2%  | 1                | 0%  | 0      | 0%  |
| 5-14 years  | 1,127     | 6%  | 4                | 7%  | 4                | 1%  | 0      | 0%  |
| 15-24 years | 2,646     | 15% | 11               | 19% | 15               | 2%  | 0      | 0%  |
| 25-34 years | 3,273     | 18% | 7                | 12% | 33               | 5%  | 4      | 1%  |
| 35-44 years | 2,874     | 16% | 16               | 28% | 54               | 8%  | 4      | 1%  |
| 45-54 years | 2,468     | 14% | 8                | 14% | 68               | 10% | 13     | 4%  |
| 55-64 years | 2,586     | 14% | 7 🗖              | 12% | 128              | 19% | 28     | 9%  |
| 65-74 years | 1,538     | 9%  | 2                | 3%  | 139              | 21% | 62     | 19% |
| 75-84 years | 828       | 5%  | 1                | 2%  | 153              | 23% | 95     | 30% |
| 85+ years   | 435       | 2%  | 1                | 2%  | 66               | 10% | 113    | 35% |
| Unknown     | 32        | 0%  | 0                | 0%  | 0                | 0%  | 0      | 0%  |
| Total       | 18,024    |     | 58               |     | 661              |     | 319    |     |

3

6

37

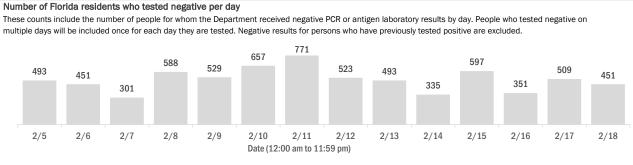
661

Hospitalization counts include anyone who was hospitalized at some point during their illness. It does not reflect the number of people currently hospitalized. Other race includes any person with a race of American Indian/Alaskan native, Asian, native Hawaiian/Pacific Islander, or other.

## **COVID-19: summary for Okaloosa County**

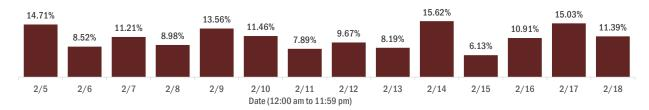
Data through Feb 18, 2021 verified as of Feb 19, 2021 at 09:25 AM

Data in this report are provisional and subject to change. Laboratory testing for Florida residents over the past 2 weeks

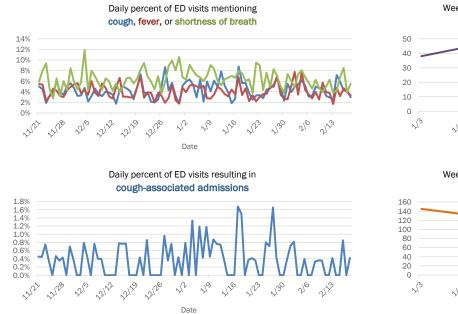


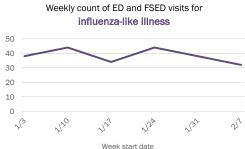
## Percent positivity for new cases in Florida residents

These counts include the number of Florida residents for whom the department received PCR or antigen laboratory results by day. This percent is the number of people who test positive for the first time divided by all the people tested that day, excluding people who have previously tested positive.

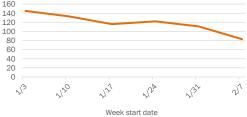


## Emergency department (ED) and freestanding ED (FSED) chief complaint and admission data for Okaloosa County





Weekly count of ED and FSED visits for COVID-like illness



The Electronic Surveillance System for the Early Notification of Community-Based Epidemics (ESSENCE-FL) includes chief complaint data from 211 of 211 Florida EDs and 88 of 89 Florida FSEDs. Data are transmitted electronically to ESSENCE-FL daily or hourly.