Weekly Disease Surveillance Report

2024 Reporting Week 04: January 21 — January 27

This weekly report is produced by the DOH-Okaloosa Epidemiology Section to provide situational awareness to community partners. Data is subject to change as additional information is gathered.

Updates and Recommendations for the 2023-2024 Flu Season

- According to the CDC, three flu vaccines are preferentially recommended for people 65 years and older: Fluzone High-Dose Quadrivalent vaccine, Flublok Quadrivalent recombinant flu vaccine, and Fluad Quadrivalent adjuvanted flu vaccine. Based on a review of available studies, these vaccines are potentially more effective than standard dose unadjuvanted flu vaccines for this age group. There is no preferential recommendation for people younger than 65 years.
- The composition of flu vaccines has been updated. Please visit <u>Information for the 2023-2024</u> <u>Flu Season</u> to view the make-up of the egg-based and cell- or recombinant-based flu vaccines.
- People with egg allergy may get any vaccine (egg-based or non-egg-based) that is otherwise appropriate for their age and health status. All vaccines should be given in settings where allergic reactions can be recognized and treated quickly.
- Please visit <u>Summary: 'Prevention and Control of Seasonal Influenza with Vaccines: Recommendations</u> of the Advisory Committee on Immunization Practices (ACIP)—United States, 2023-24' for a complete resource regarding the 2023-2024 Influenza Season and Vaccination Recommendations.

ILI Trends

Influenza-like illness (ILI) in Okaloosa increased during Week O4, and continues to remain above the previous year's level (current level: 5.37%; last year: 3.59%). Please stay vigilant, promote vaccination, and visit the weekly <u>Florida FLU REVIEW</u>.

COVID-19 Trends

COVID-19 hospital admission levels for Okaloosa County remained LOW for Week 04. For more information on the recommended actions based on the current levels, please visit the <u>CDC COVID-19 by County</u> webpage.

Contact Us:

Florida Department of Health in Okaloosa County

Epidemiology Section

24/7 Disease Reporting: 850-833-9065

Confidential Fax: 850-833-7577 <u>okaloosaepi@flhealth.gov</u>

COVID-19 Corner

Week 04 Hospital Admission Level

| COVID-19 Hospital Admissions Level | New Hospital Admissions per 100K Population per Week | | |
|--|---|--|-------------|
| LOW | 5.9 | | |
| PREVIOUS WEEK LEVEL: LOW | | | |
| The Community Level has been retired | HIGH | | ≥ 20.0 |
| the end of the federal COVID-19 Public | | | 10.0 - 19.9 |
| Emergency (PHE). | LOW | | <10.0 |

As a replacement, COVID-19 Hospital Admission Level will be used as an indicator for recommended interventions in the community based on each level and individual or community focus.

For more information on the levels and recommended actions based on the current level, please visit the <u>CDC COVID-19 by County</u> webpage.

In the Know: Respiratory Illness Elevated But Slowing

The Centers for Disease Control and Prevention (CDC) provides a summary of key viral respiratory illness findings for COVID-19, influenza, and RSV from the past week and access to additional information and figures on their <u>Respiratory Virus Data Channel Weekly Snapshot</u>.

Currently, seasonal influenza, COVID-19, and RSV are elevated nationally and Florida is experiencing high overall respiratory illness trends as well. Fortunately, the rapid increases in influenza and COVID-19 activity appear to be slowing. Please visit the CDC <u>Respiratory Illness</u> <u>Activity Levels</u> website to view current activity at the state level.

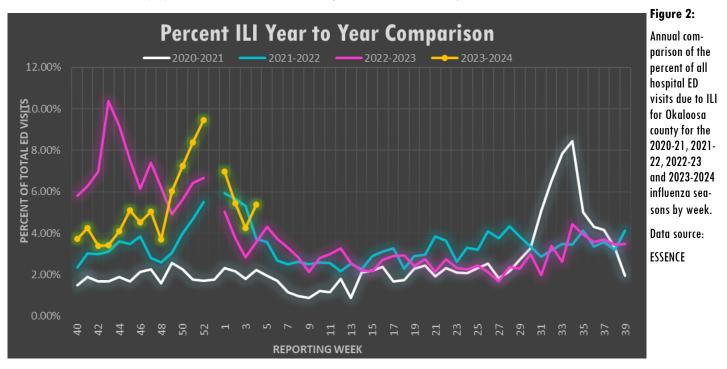
For more information and recommendations on respiratory illness activity in your local county area, please visit the <u>CDC Respiratory</u> <u>Illnesses website</u>.



Influenza-Like Illness

Week 04: January 21 - January 27

Influenza-like Illness (ILI) is defined as fever greater than or equal to 100°F AND cough and/or sore throat in the absence of another known cause.



ANALYSIS: During Week 04, flu reporting partners and ESSENCE (a syndromic surveillance system) reported an increase in ILI activity for Okaloosa County. The percentage of ILI ED visits in Okaloosa County increased this week (4.24% during Week 03 to 5.37% during Week 04). Flu partners reported 88 positive rapid flu tests this week (64 Influenza A and 24 Influenza B). Over the past three weeks, 1 influenza specimen submitted to the state lab was positive (1 influenza A H1N1). There were no ILI admissions or deaths reported by flu partners this week. One outbreak has been reported in the past 3 weeks. The percentage of total ILI ED visits for Week 04 is higher than that of Week 04 last year. *Note*: Other respiratory syndromes can be represented by increased ILI case numbers. Data Source: ESSENCE

| % ILI by Age Group Week 04, 2024 | | | |
|-------------------------------------|---------------|--------------------|-----------------------|
| Age Range | ILI Visits | Total ED Visits | % Total ILI Visits |
| 0-4 | 22 | 160 | 13.75% |
| 5-19 | 32 | 330 | 9.70% |
| 20-34 | 28 | 478 | 5.86% |
| 35-54 | 26 | 570 | 4.56% |
| 55-74 | 16 | 568 | 2.82% |
| 75+ | 7 | 331 | 2.11% |

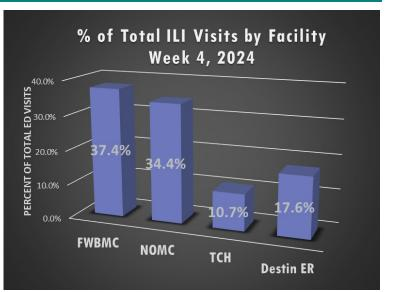


Figure 3: Hospital ED visits meeting ILI criteria stratified by facility. Percentages calculated based on total number of ILI ED visits. (n=131). Data source: ESSENCE

Data Source: ESSENCE

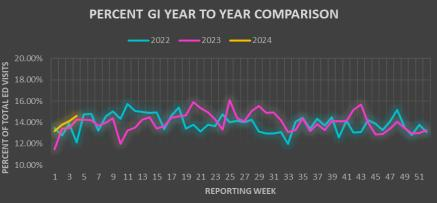
Syndromic Surveillance

Week 04: January 21- January 27

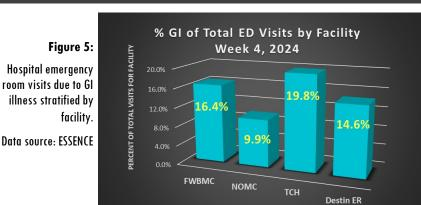
Gastrointestinal Illness (GI)

Figure 4: Annual comparison for the percent of GI for all Okaloosa County hospital ED visits week to week for 2022, 2023, and 2024.

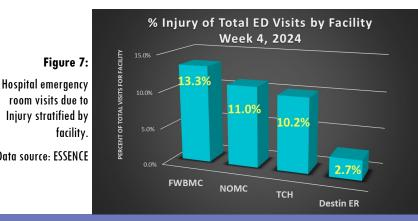
Data Source: ESSENCE



| % GI by Age Group Week 04, 2024 | | | |
|------------------------------------|--------------|--------------------|----------------------|
| Age Range | GI Visits | Total ED Visits | % Total GI Visits |
| 0-4 | 20 | 160 | 12.50% |
| 5-19 | 58 | 330 | 17.58% |
| 20-34 | 80 | 478 | 16.74% |
| 35-54 | 91 | 570 | 15.96% |
| 55-74 | 79 | 568 | 13.91% |
| 75+ | 29 | 331 | 8.76% |







Injury

Figure 6:

Annual comparison for the percent of Injury for all Okaloosa County hospital ED visits week to week for 2021, 2022, and 2023.

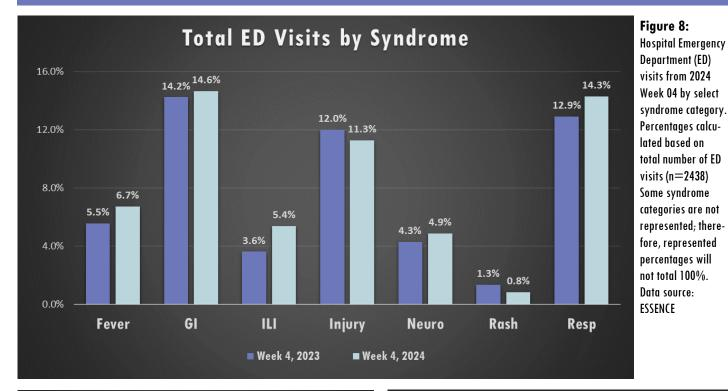
Data Source: ESSENCE

| % Injury by Age Group Week 04, 2024 | | | | |
|--|------------------|--------------------|-----------------------------|--|
| Age Range | Injury Visits | Total ED Visits | % Total Injury Visits | |
| 0-4 | 18 | 160 | 11.25% | |
| 5-19 | 31 | 330 | 9.39% | |
| 20-34 | 59 | 478 | 12.34% | |
| 35-54 | 58 | 570 | 10.18% | |
| 55-74 | 46 | 568 | 8.10% | |
| 75+ | 63 | 331 | 19.03% | |

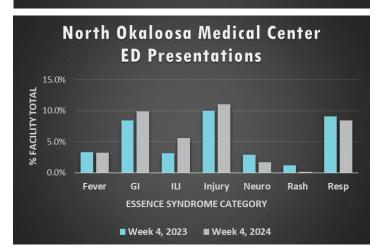
3

Syndromic Surveillance

Week 04: January 21 - January 27



Fort Walton Beach Medical Center ED Presentations



Week 04 - Fort Walton Beach Medical Center

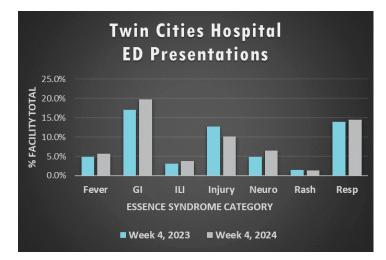
| Age Range | Top Syndrome | Total ED Visits for Syndrome |
|-----------|--------------|---------------------------------|
| 0-4 | FEVER | 31 |
| 5-19 | RESP | 33 |
| 20-34 | INJURY | 38 |
| 35-54 | GI | 39 |
| 55-74 | GI | 43 |
| 75+ | INJURY | 36 |

Week 04 - North Okaloosa Medical Center

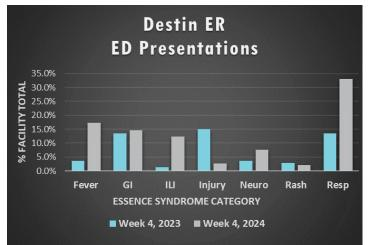
| Age Range | Top Syndrome | Total ED Visits for Syndrome |
|-----------|--------------|---------------------------------|
| 0-4 | FEVER | 11 |
| 5-19 | RESP | 18 |
| 20-34 | GI | 18 |
| 35-54 | GI | 25 |
| 55-74 | INJURY | 23 |
| 75+ | INJURY | 30 |

Syndromic Surveillance

Week 04: January 21 - January 27



| Week 04 - Twin Cities Hospital | | |
|--------------------------------|--------------|---------------------------------|
| Age Range | Top Syndrome | Total ED Visits for Syndrome |
| 0-4 | RESP | 4 |
| 5-19 | GI | 12 |
| 20-34 | GI | 21 |
| 35-54 | GI | 20 |
| 55-74 | GI | 12 |
| 75+ | INJURY | 13 |



| Week 04 - Destin ER | | |
|---------------------|--------------|---------------------------------|
| Age Range | Top Syndrome | Total ED Visits for Syndrome |
| 0-4 | FEVER | 7 |
| 5-19 | FEVER, GI | 8, 8 |
| 20-34 | RESP | 8 |
| 35-54 | RESP | 9 |
| 55-74 | RESP | 18 |
| 75+ | RESP | 7 |

| Week 04 - Okaloosa County | | |
|---------------------------|--------------|--|
| Age Group | Top Syndrome | |
| 0-4 | FEVER | |
| 5-19 | RESP | |
| 20-34 | GI | |
| 35-54 | GI | |
| 55-74 | GI | |
| 75+ | INJURY | |



Data Source: ESSENCE