# Weekly Disease Surveillance Report



## 2024 Reporting Week 05: January 28 — February 3

This weekly report is produced by the DOH-Okaloosa Epidemiology Section to provide situational awareness to community partners. Data is subject to change as additional information is gathered

### Updates and Recommendations for the 2023-2024 Flu Season

- According to the CDC, three flu vaccines are preferentially recommended for people 65
  years and older: Fluzone High-Dose Quadrivalent vaccine, Flublok Quadrivalent recombinant flu vaccine, and Fluad Quadrivalent adjuvanted flu vaccine. Based on a review of available studies, these vaccines are potentially more effective than standard dose unadjuvanted flu vaccines for this age group. There is no preferential recommendation for people younger than 65 years.
- The composition of flu vaccines has been updated. Please visit <u>Information for the 2023-2024</u>
  <u>Flu Season</u> to view the make-up of the egg-based and cell- or recombinant-based flu vaccines.
- People with egg allergy may get any vaccine (egg-based or non-egg-based) that is otherwise appropriate for their age and health status. All vaccines should be given in settings where allergic reactions can be recognized and treated quickly.
- Please visit <u>Summary: 'Prevention and Control of Seasonal Influenza with Vaccines: Recommendations of the Advisory Committee on Immunization Practices (ACIP)—United States, 2023-24' for a complete resource regarding the 2023-2024 Influenza Season and Vaccination Recommendations.</u>

### **ILI Trends**

Influenza-like illness (ILI) in Okaloosa decreased during Week 05, and is in line with the previous year's level (current level: 4.41%; last year: 4.31%). Please stay vigilant, promote vaccination, and visit the weekly <u>Florida FLU REVIEW</u>.

#### **COVID-19 Trends**

COVID-19 hospital admission levels for Okaloosa County remained LOW for Week 05. For more information on the recommended actions based on the current levels, please visit the <u>CDC COVID-19 by County</u> webpage.

### **Contact Us:**

Florida Department of Health in Okaloosa County

**Epidemiology Section** 

**24/7 Disease Reporting: 850-833-9065** 

Confidential Fax:
850-833-7577
okaloosaepi@flhealth.gov

### **COVID-19 Corner**

### Week 05 Hospital Admission Level

COVID-19 Hospital Admissions Level New Hospital Admissions per 100K Population per Week

LOW

8.6

### **PREVIOUS WEEK LEVEL: LOW**

The Community Level has been retired with the end of the federal COVID-19 Public Health Emergency (PHE).

HIGH MEDIUM

≥ 20.0 10.0 - 19.9

LOW

<10.0

As a replacement, COVID-19 Hospital Admission Level will be used as an indicator for recommended interventions in the community based on each level and individual or community focus.

For more information on the levels and recommended actions based on the current level, please visit the <u>CDC COVID-19 by County</u> webpage.

### In the Know: Respiratory Illness Elevated But Slowing

The Centers for Disease Control and Prevention (CDC) provides a summary of key viral respiratory illness findings for COVID-19, influenza, and RSV from the past week and access to additional information and figures on their <u>Respiratory Virus Data Channel Weekly Snapshot</u>.

Currently, seasonal influenza, COVID-19, and RSV are elevated nationally and Florida is experiencing high overall respiratory illness trends as well. Fortunately, the rapid increases in influenza and COVID-19 activity appear to be slowing. Please visit the CDC Respiratory Illness Activity Levels website to view current activity at the state level.

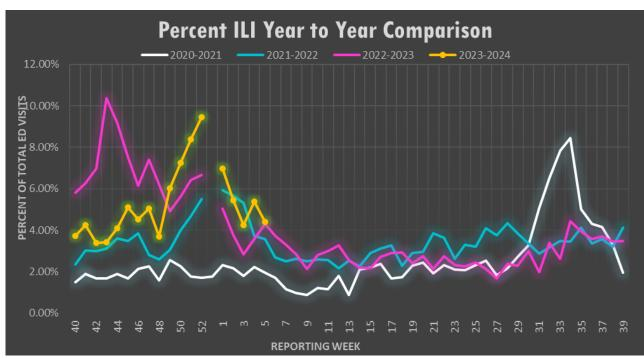
For more information and recommendations on respiratory illness activity in your local county area, please visit the <u>CDC Respiratory Illnesses website</u>.



## Influenza-Like Illness

### Week 05: January 28 - February 3

Influenza-like Illness (ILI) is defined as fever greater than or equal to 100°F AND cough and/or sore throat in the absence of another known cause.



Annual comparison of the percent of all hospital ED visits due to ILI for Okaloosa county for the 2020-21, 2021-22, 2022-23 and 2023-2024 influenza sea-

Figure 2:

Data source:

sons by week.

ESSENCE

ANALYSIS: During Week 05, flu reporting partners and ESSENCE (a syndromic surveillance system) reported a decrease in ILI activity for Okaloosa County. The percentage of ILI ED visits in Okaloosa County decreased this week (5.37% during Week 04 to 4.41% during Week 05). Flu partners reported 89 positive rapid flu tests this week (62 Influenza A and 27 Influenza B). Over the past three weeks, one influenza specimen submitted to the state lab was positive (1 influenza A H1N1). There were no ILI admissions or deaths reported by flu partners this week. No outbreaks have been reported in the past 3 weeks. The percentage of total ILI ED visits for Week 05 is higher than that of Week 05 last year. *Note*: Other respiratory syndromes can be represented by increased ILI case numbers.

Data Source: ESSENCE

% ILI by Age Group Week 05, 2024			
Age Range	ILI Visits	Total ED Visits	% Total ILI Visits
0-4	19	182	10.44%
5-19	32	341	9.38%
20-34	24	491	4.89%
35-54	14	548	2.55%
55-74	14	541	2.59%
75+	5	342	1.46%



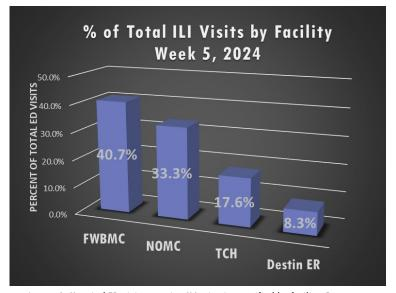


Figure 3: Hospital ED visits meeting ILI criteria stratified by facility. Percentages calculated based on total number of ILI ED visits. (n=108). Data source: ESSENCE

## Syndromic Surveillance

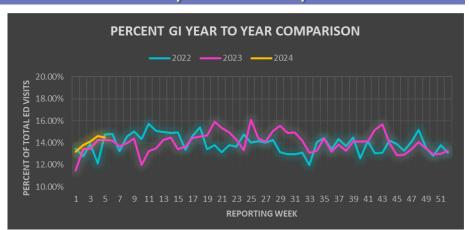
### Week 05: January 28— February 3

# Gastrointestinal Illness (GI)

#### Figure 4:

Annual comparison for the percent of GI for all Okaloosa County hospital ED visits week to week for 2022, 2023, and 2024.

Data Source: ESSENCE

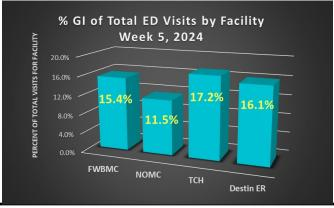


#### % GI by Age Group Week 05, 2024 Age GI **Total ED** % Total GI **Visits** Range **Visits Visits** 0-4 26 182 14.29% 5-19 43 341 12.61% 20-34 491 16.29% 80 35-54 97 548 17.70% 55-74 12.20% 66 541 75+ 42 342 12.28%

### Figure 5:

Hospital emergency room visits due to GI illness stratified by facility.

Data source: ESSENCE

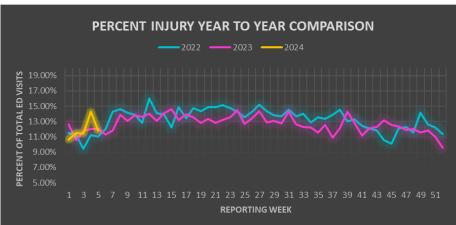


## **Injury**

#### Figure 6:

Annual comparison for the percent of Injury for all Okaloosa County hospital ED visits week to week for 2021, 2022, and 2023.

Data Source: ESSENCE

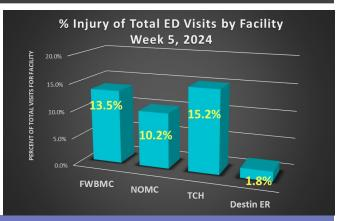


% Injury by Age Group Week 05, 2024			
Age Range	Injury Visits	Total ED Visits	% Total Injury Visits
0-4	15	182	8.24%
5-19	55	341	16.13%
20-34	51	491	10.39%
35-54	54	548	9.85%
55-74	55	541	10.17%
75+	60	342	17.54%

## Figure 7: Hospital emergency

room visits due to Injury stratified by facility.

Data source: ESSENCE



## Syndromic Surveillance

Week 05: January 28 - February 3

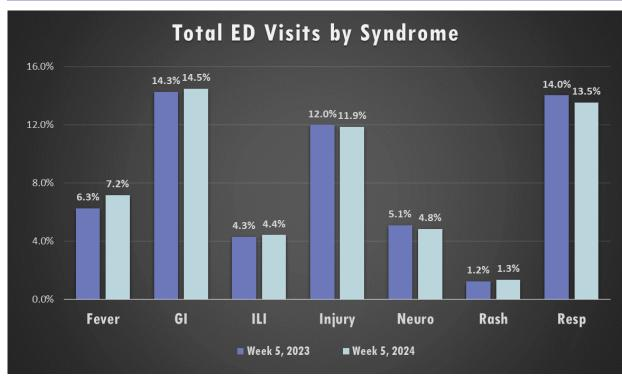
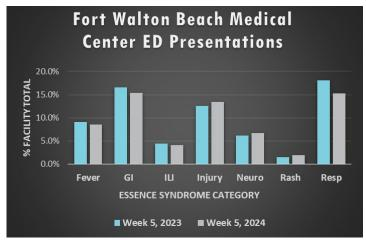
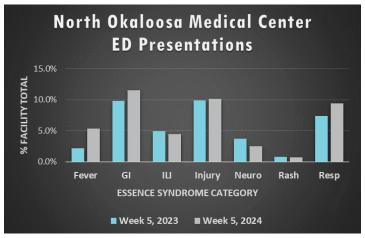


Figure 8: **Hospital Emergency** Department (ED) visits from 2024 Week 05 by select syndrome category. Percentages calculated based on total number of ED visits (n=2447) Some syndrome categories are not represented; therefore, represented percentages will not total 100%. Data source: **ESSENCE** 



Week 05 - Fort Walton Beach Medical Center		
Age Range	Top Syndrome	Total ED Visits for Syndrome
0-4	FEVER	28
5-19	RESP	38
20-34	GI	38
35-54	GI	24
55-74	GI	33
75+	INJURY	26

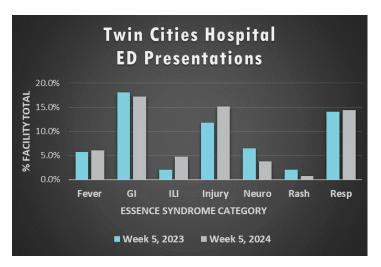


Week 05 - North Okaloosa Medical Center		
Age Range	Top Syndrome	Total ED Visits for Syndrome
0-4	FEVER	25
5-19	RESP	23
20-34	GI	24
35-54	GI	33
55-74	GI, INJURY	16, 16
75+	INJURY	16

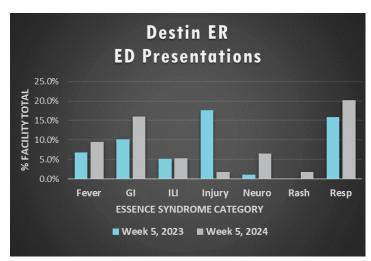


# Syndromic Surveillance

## Week 05: January 28 - February 3



Week 05 - Twin Cities Hospital		
Age Range	Top Syndrome	Total ED Visits for Syndrome
0-4	RESP	8
5-19	INJURY	14
20-34	GI	14
35-54	GI	21
55-74	RESP	18
75+	INJURY	15



Week 05 - Destin ER		
Age Range	Top Syndrome	Total ED Visits for Syndrome
0-4	FEVER	2
5-19	RESP	5
20-34	GI, RESP	4, 4
35-54	GI	9
55-74	RESP	9
75+	RESP	10

Week 05 - Okaloosa County		
Age Group	Top Syndrome	
0-4	FEVER	
5-19	RESP	
20-34	GI	
35-54	GI	
55-74	RESP	
75+	INJURY	

