Weekly Disease Surveillance Report

2024 Reporting Week 08: February 18 — February 24

This weekly report is produced by the DOH-Okaloosa Epidemiology Section to provide situational awareness to community partners. Data is subject to change as additional information is gathered

Updates and Recommendations for the 2023-2024 Flu Season

- According to the CDC, three flu vaccines are preferentially recommended for people 65 years and older: Fluzone High-Dose Quadrivalent vaccine, Flublok Quadrivalent recombinant flu vaccine, and Fluad Quadrivalent adjuvanted flu vaccine. Based on a review of available studies, these vaccines are potentially more effective than standard dose unadjuvanted flu vaccines for this age group. There is no preferential recommendation for people younger than 65 years.
- The composition of flu vaccines has been updated. Please visit Information for the 2023-2024 • Flu Season to view the make-up of the egg-based and cell- or recombinant-based flu vaccines.
- People with egg allergy may get any vaccine (egg-based or non-egg-based) that is otherwise appropriate for their age and health status. All vaccines should be given in settings where allergic reactions can be recognized and treated quickly.
- Please visit Summary: 'Prevention and Control of Seasonal Influenza with Vaccines: Recommendations of the Advisory Committee on Immunization Practices (ACIP)—United States, 2023-24' for a complete resource regarding the 2023-2024 Influenza Season and Vaccination Recommendations.

ILI Trends

Influenza-like illness (ILI) in Okaloosa decreased during Week 08, yet is higher than the previous year's level (current level: 3.99%; last year: 2.84%). Please stay vigilant, promote vaccination, and visit the weekly Florida FLU REVIEW.

COVID-19 Trends

COVID-19 hospital admission levels for Okaloosa County remained LOW for Week 08. For more information on the recommended actions based on the current levels, please visit the <u>CDC COVID-19 by County</u> webpage.

Contact Us:

Florida Department of Health in Okaloosa County

Epidemiology Section

24/7 Disease Reporting: 850-833-9065

Confidential Fax: 850-833-7577 okaloosaepi@flhealth.gov

COVID-19 Corner

Week 08 Hospital Admission Level

New Hospital Admissions per COVID-19 Hospital **100K Population per Week** Admissions Level LOW 7.2 **PREVIOUS WEEK LEVEL: LOW** HIGH ≥ 20.0 The Community Level has been retired with 10.0 - 19.9 MEDIUM the end of the federal COVID-19 Public Health Emergency (PHE). <10.0

As a replacement, COVID-19 Hospital Admission Level will be used as an indicator for recommended interventions in the community based on each level and individual or community focus.

LOW

For more information on the levels and recommended actions based on the current level, please visit the <u>CDC COVID-19 by County</u> webpage.

In the Know: Measles in Florida

Measles cases have been reported in Broward County, as well as a travel-related case in Central Florida. As of February 22, 2024, a total of 35 measles cases were reported by 15 jurisdictions: Arizona, California, Florida, Georgia, Indiana, Louisiana, Maryland, Minnesota, Missouri, New Jersey, New York City, Ohio, Pennsylvania, Virginia, and Washington.

Because measles is highly contagious, the Florida Department of Health is providing this linked information to health care providers regarding the identification, testing, and management of suspected cases.

If you suspect measles in a patient with a febrile rash illness, please contact DOH-Okaloosa at 850-833-9065 (or your local county health department) immediately and review the linked information mentioned above. Suspected measles cases are required to be reported immediately to ensure prompt response and public health efforts.

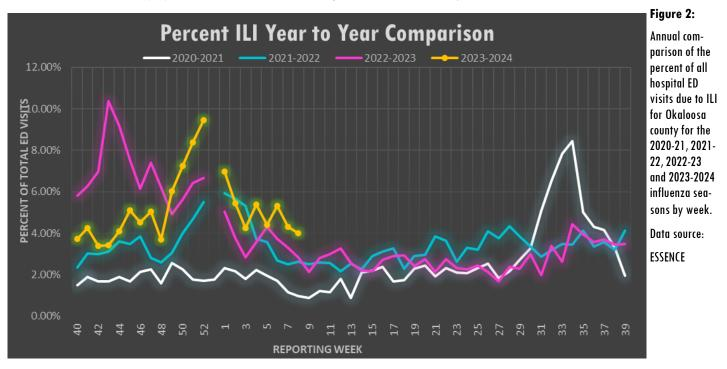
For the latest information about measles, please visit the CDC Measles For Healthcare Providers resource.



Influenza-Like Illness

Week 08: February 18 - February 24

Influenza-like Illness (ILI) is defined as fever greater than or equal to 100°F AND cough and/or sore throat in the absence of another known cause.



ANALYSIS: During Week 08, flu reporting partners and ESSENCE (a syndromic surveillance system) reported a decrease in ILI activity for Okaloosa County. The percentage of ILI ED visits in Okaloosa County decreased this week (4.30% during Week 07 to 3.99% during Week 08). Flu partners reported 51 positive rapid flu tests this week (31 Influenza A and 20 Influenza B). Over the past three weeks, no influenza specimens submitted to the state lab were positive. There were no ILI admissions or deaths reported by flu partners this week. One outbreak has been reported in the past 3 weeks. The percentage of total ILI ED visits for Week 08 is higher than that of Week 08 last year. *Note*: Other respiratory syndromes can be represented by increased ILI case numbers. Data Source: ESSENCE

% ILI by Age Group Week 08, 2024			
Age Range	ILI Visits	Total ED Visits	% Total ILI Visits
0-4	19	143	13.29%
5-19	25	286	8.74%
20-34	23	505	4.55%
35-54	14	566	2.47%
55-74	9	607	1.48%
75+	10	393	2.54%

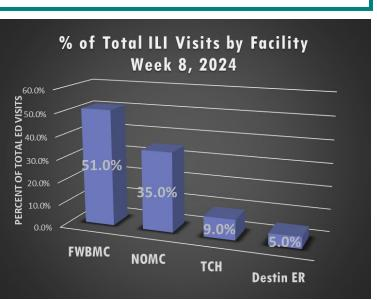


Figure 3: Hospital ED visits meeting ILI criteria stratified by facility. Percentages calculated based on total number of ILI ED visits. (n=100). Data source: ESSENCE

Data Source: ESSENCE

Syndromic Surveillance

Week 08: February 18 - February 24

Gastrointestinal Illness (**GI**)

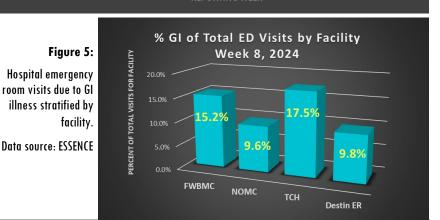
Figure 4: Annual comparison for the percent of GI for all Okaloosa County hospital ED visits week to week for 2022, 2023, and 2024.

Data Source: ESSENCE

PERCENT OF TOTAL ED VISITS

PERCENT GI YEAR TO YEAR COMPARISON ___2024 13 15 17 19 21 23 25 27 29 31 33 35 37 39 41 43 45 47 49 51 REPORTING WEEK

% GI by Age Group Week 08, 2024			
Age Range	GI Visits	Total ED Visits	% Total GI Visits
0-4	16	143	11.1 9%
5-19	53	286	18.53%
20-34	74	505	14.65%
35-54	74	566	13.07%
55-74	77	607	12.69%
75+	39	393	9.92%



Injury

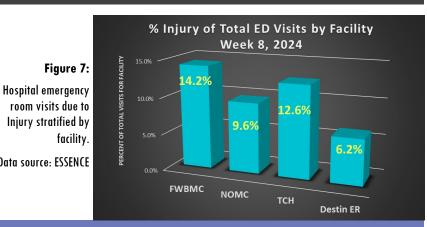
Figure 6:

Annual comparison for the percent of Injury for all Okaloosa County hospital ED visits week to week for 2021, 2022, and 2023. Data Source: ESSENCE

SI 19.00% 17.00% PERCENT OF TOTAL 9 11 13 15 17 19 21 23 25 27 29 31 33 35 37 39 41 43 45 47 49 51

REPORTING WEEK

PERCENT INJURY YEAR TO YEAR COMPARISON



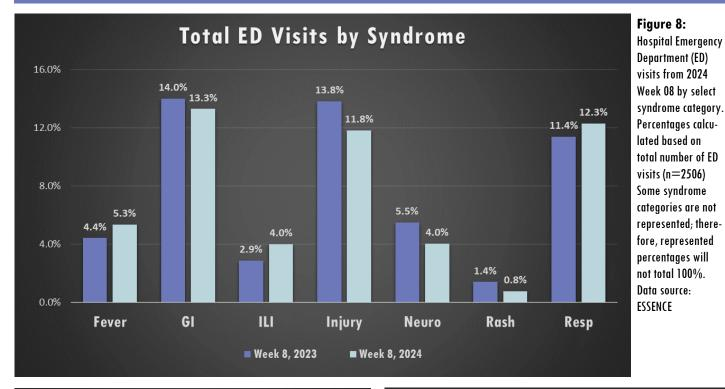
% Injury by Age Group Week 08, 2024			
Age Range	Injury Visits	Total ED Visits	% Total Injury Visits
0-4	20	143	13.99%
5-19	35	286	12.24%
20-34	47	505	9.31%
35-54	68	566	12.01%
55-74	57	607	9.39%
75+	69	393	17.56%

Data source: ESSENCE

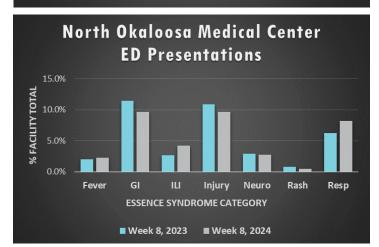
3

Syndromic Surveillance

Week 08: February 18 - February 24



Fort Walton Beach Medical Center ED Presentations



Week 08 - Fort Walton Beach Medical Center

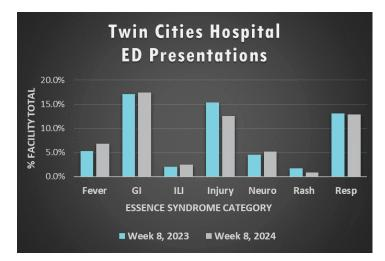
Age Range	Top Syndrome	Total ED Visits for Syndrome
0-4	RESP	29
5-19	RESP	32
20-34	GI	37
35-54	GI	35
55-74	GI	39
75+	INJURY	34

Week 08 - North Okaloosa Medical Center

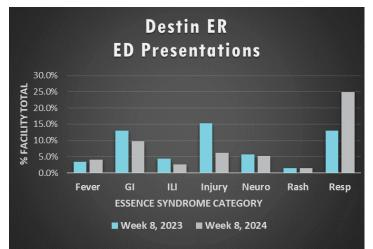
Age Range	Top Syndrome	Total ED Visits for Syndrome
0-4	FEVER	8
5-19	INJURY	11
20-34	GI	24
35-54	INJURY	22
55-74	RESP	22
75+	INJURY	17

Syndromic Surveillance

Week 08: February 18 - February 24




drome Total ED Visits for Syndrome
SP 7
I 10
I 9
l 16
I 17
IRY 15



Week 08 - Destin ER		
Age Range	Top Syndrome	Total ED Visits for Syndrome
0-4	RESP	5
5-19	RESP	5
20-34	GI, RESP	4, 4
35-54	RESP	9
55-74	RESP	14
75+	RESP	11

Week 08 - Okaloosa County		
Age Group	Top Syndrome	
0-4	RESP	
5-19	GI	
20-34	GI	
35-54	GI	
55-74	GI	
75+	INJURY	



Data Source: ESSENCE